LOW-FLOW PRESSURE REGULATOR















Max Inlet: 1,034 bar (15,000 psi)

Max Outlet: 1,034 bar (15,000 psi)

Cv 0.1



INTRODUCING THE LF792...

The LF792 is a piston-sensed low-flow pressure regulator with a Tecasint® seat for use on high pressure gases. It uses a range of precision-machined sensing elements to provide pressure control up to 1,034 bar (15,000 psi).

The LF792 features an unbalanced main valve as standard for up to 1,034 bar (15,000 psi) inlet pressure with a flow coefficient of 0.1. Alternatively, a balanced option can be supplied with up to 690 bar (10,000 psi) inlet pressure and a flow coefficient of 0.3.

The LF792 offers all of the same great features as the LF692, but with enhanced support on the seat cartridge.

STANDARD MATERIALS OF CONSTRUCTION

PART	MATERIALS
Body and Bonnet	AISI 316/316L Stainless Steel (UNS S31600/S31603)
Main Valve Pin	Inconel® Alloy 718 (UNS N07718)
Seat	Tecasint®
Valve Spring	AISI 302 Stainless Steel (UNS S30200)
Piston	AISI 316/316L Stainless Steel
1 131011	(UNS S31600/S31603)
Handwheel	Nylon
O-Rings	NBR
Loading Spring	Silicon Chrome Wire

SPECIFICATION

LF792:		Balanced	Unbalanced
Ti-4®	Max. Inlet:	690 bar (10,000 psi)	1,034 bar (15,000 psi)
Tecasint®	Cv	0.3	0.05 / 0.1

^{*} Pressure regulator rating may be limited by connection type, Cv and/or seat material

Outlet Ranges	Up to 1,034 bar (15,000 psi)
Design Proof Pressure	150% max. working pressure
Seat Leakage	In accordance with ANSI/FCI 70-3
Weight	4.5kg (9.9lbs)

FEATURES AND BENEFITS

PISTON SENSING ELEMENT

Perfect for use in challenging conditions.

ENHANCED 2 SUPPORT ON THE SEAT

Offers prolonged service life.

SEGREGATED CAPTURED VENT

Prevents deterioration to loading mechanism and allows media to be piped off to return tank. Ideal for toxic or hazardous gases.

EASY ACCESS TO SEAT CARTRIDGE

Simplified servicing through base of regulator.

Product availability and specifications contained herein are subject to change without notice. Consult local distributor or factory for potential revisions and/or service related issues Pressure Tech Ltd support with product selection recommendations only - it is the users responsibility to ensure the product is suitable for their specific application requirements





PRESSURE TECH LTD

Unit 24, Graphite Way, Hadfield, Glossop, Derbyshire, UK, SK13 1QH

T +44 (0)1457 899 307

E sales@pressure-tech.com

W www.pressure-tech.com



LOW-FLOW PRESSURE REGULATOR





• Gas Liquid







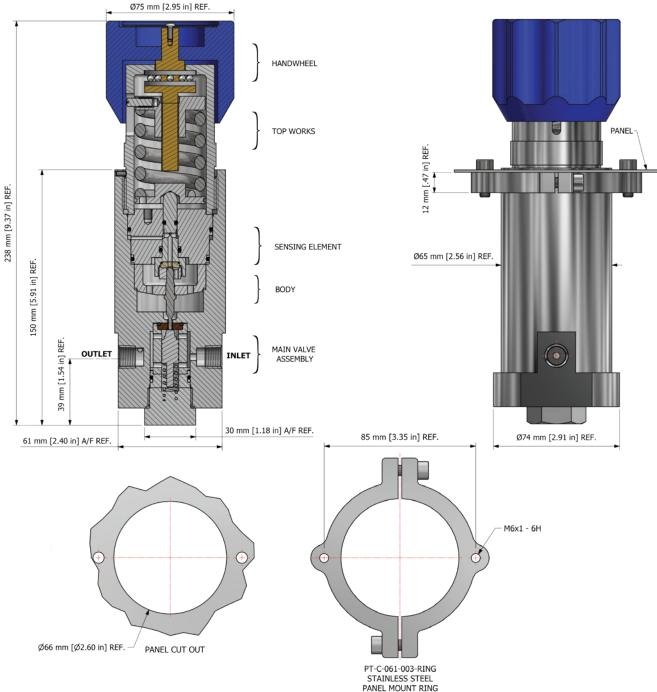
Max Inlet: 1,034 bar (15,000 psi)

Max Outlet: 1,034 bar (15,000 psi)

Cv 0.1

DRAWINGS AND INSTALLATION DIMENSIONS

Dimensions shown for 1/4" NPT option - please contact the office for additional connection options.



All gauge ports are 1/4" NPT as standard - max. 690 bar (10,000 psi) supply pressure on NPT - use MP for higher pressures.

Product availability and specifications contained herein are subject to change without notice. Consult local distributor or factory for potential revisions and/or service related issues Pressure Tech Ltd support with product selection recommendations only - it is the users responsibility to ensure the product is suitable for their specific application requirements





Unit 24, Graphite Way, Hadfield, Glossop, Derbyshire, UK, SK13 1QH

T +44 (0)1457 899 307

E sales@pressure-tech.com

LOW-FLOW PRESSURE REGULATOR













Non-Vent

Max Inlet: 1,034 bar (15,000 psi)

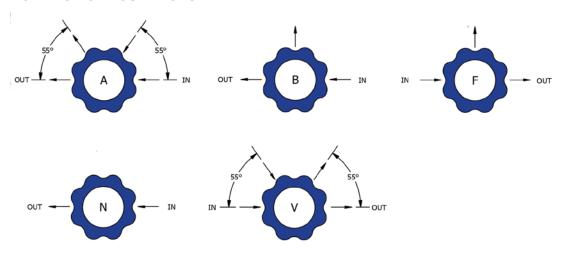
Max Outlet: 1,034 bar (15,000 psi)

Cv 0.1

FLOW CURVE

Please contact the office for further information.

PORTING CONFIGURATIONS



Additional porting configurations are available - please contact the office for further information.

Product availability and specifications contained herein are subject to change without notice. Consult local distributor or factory for potential revisions and/or service related issues Pressure Tech Ltd support with product selection recommendations only - it is the users responsibility to ensure the product is suitable for their specific application requirements.





LOW-FLOW PRESSURE REGULATOR















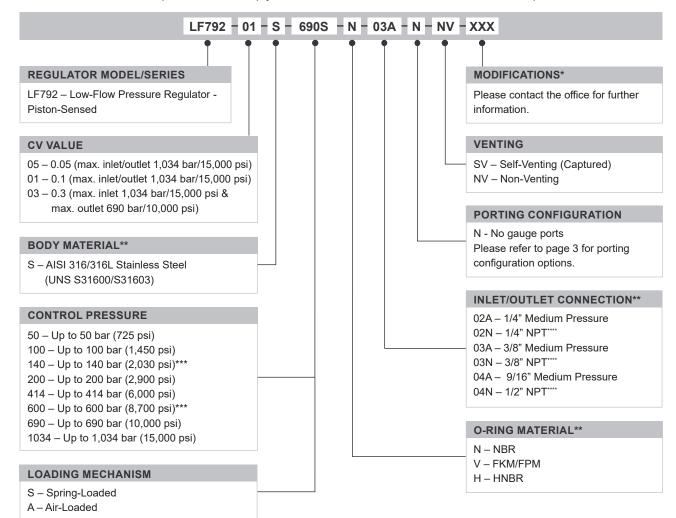
Max Inlet: 1,034 bar (15,000 psi)

Max Outlet: 1,034 bar (15,000 psi)

Cv 0.1

ORDERING INFORMATION

To build a Pressure Tech part number, simply combine the characters identified below in sequence:



	PART NUMBER	DESCRIPTION	
	TAKI NOMBEK		
Service Kit	SRK-LF792	Various options available	
Panel Mounting Ring	PT-C-061-003-RING	Stainless Steel panel mount ring	
Panel Mounting Ring	PT-C-061-003-001-RING	Aluminium panel mount ring	

TRADEMARK: Tecasint® is a registered trademark of Ensinger GmbH

- ** Other connections/materials may be available please contact the office
- *** Air-loaded only
- **** Max. 690 bar (10,000 psi) supply pressure on NPT use MP for higher pressures

Product availability and specifications contained herein are subject to change without notice. Consult local distributor or factory for potential revisions and/or service related issues Pressure Tech Ltd support with product selection recommendations only - it is the users responsibility to ensure the product is suitable for their specific application requirements





PRESSURE TECH LTD

Unit 24, Graphite Way, Hadfield, Glossop, Derbyshire, UK, SK13 1QH

- T +44 (0)1457 899 307
- E sales@pressure-tech.com
- W www.pressure-tech.com

