SINGLEHEATEDPRESSUREREGULATOR















Max Inlet: 414 bar (6,000 psi)

Max Outlet: 150 bar (2,175 psi)

Cv 0.06



INTRODUCING THE XHS311...

The XHS311 is a piston-sensed, economical single heated regulator, available in side-entry (SE) or in-line (IL) heat transfer options to maintain sample gases in their vapour state.

The side-entry design can be used in applications where heat transfer is less critical, and where installations have height restrictions. The in-line design maximises the heat transfer area via a unique spiral machined heater sheath, which mixes the gas and ensures efficient heat transfer.

In addition, its electrical enclosure meets the requirements of IP66 and NEMA 4 specifications.

ATEX MARKING

The marking on the equipment includes the following information:

Ex II 2 G

Ex d IIC Gb T3 Ta = -40°C to +55°C



STANDARD MATERIALS OF CONSTRUCTION

Other materials are available - please contact the office.

PART	MATERIALS
Pady and Pannat	AISI 316 / 316L Stainless Steel
Body and Bonnet	(UNS S31600 / S31603)
Main Valve Pin	AISI 316 / 316L Stainless Steel
Main valve Fili	(UNS S31600 / S31603)
Soft Seat	PEEK™ or PCTFE
Valve Spring	Inconel® X750
Dieton	AISI 316 / 316L Stainless Steel
Piston	(UNS S31600 / S31603)
'O'-Ring Seals	FKM / FPM
Electric Enclosure	Feraloy Iron Alloy

SPECIFICATION

Max. Rated Inlet Pressure	414 bar (6,000 psi)
Outlet Ranges	Up to 150 bar (2,175 psi)
Design Proof Pressure	150% max. working pressure
Seat Leakage	In accordance with ANSI/FCI 70-3
Weight	4.8kg (10.6lbs)

FEATURES AND BENEFITS

1 SIDE-ENTRY OR IN-LINE

Choice of heater cartridge position caters for various application requirements.

100W HEATER CARTRIDGE

> Efficient heater to maintain sample gases in their vapour state.

ATEX / IECEX **CERTIFIED**

> Certified for use in category 2 zone 1 hazardous areas.

PISTON SENSING **ELEMENT**

> Perfect for use in challenging conditions.

NOTE: Product availability and specifications contained herein are subject to change without notice. Consult local distributor or factory for potential revisions and/or service related issues. Pressure Tech Ltd support with product selection recommendations only - it is the users responsibility to ensure the product is suitable for their specific application requirements





DESIGNED AND BUILT IN THE UK

Unit 24, Graphite Way, Hadfield, Glossop, Derbyshire, UK, SK13 1QH

T +44 (0)1457 899 307

E info@pressure-tech.com

SINGLEHEATEDPRESSUREREGULATOR















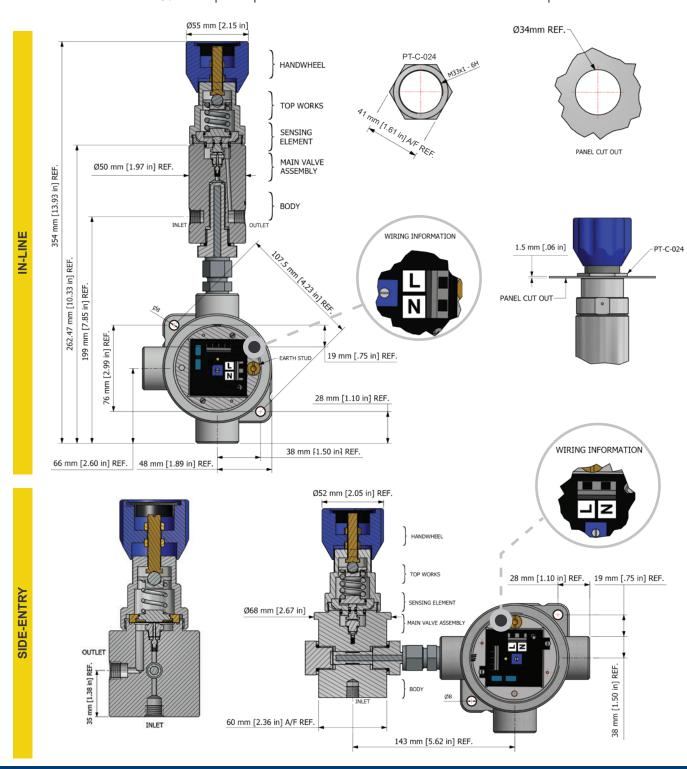
Max Inlet: 414 bar (6,000 psi)

Max Outlet: 150 bar (2,175 psi)

Cv 0.06

DRAWINGS AND INSTALLATION DIMENSIONS

Dimensions shown for 1/4" NPT option - please contact the office for additional connections options.



NOTE: Product availability and specifications contained herein are subject to change without notice. Consult local distributor or factory for potential revisions and/or service related issues. Pressure Tech Ltd support with product selection recommendations only - it is the users responsibility to ensure the product is suitable for their specific application requirements





PRESSURE TECH LTD

Unit 24, Graphite Way, Hadfield, Glossop, Derbyshire, UK, SK13 1QH

+44 (0)1457 899 307

E info@pressure-tech.com

SINGLEHEATEDPRESSUREREGULATOR



• Gas Liquid

■ Diaphragm ● Piston

Self-Venting

Non-Venting

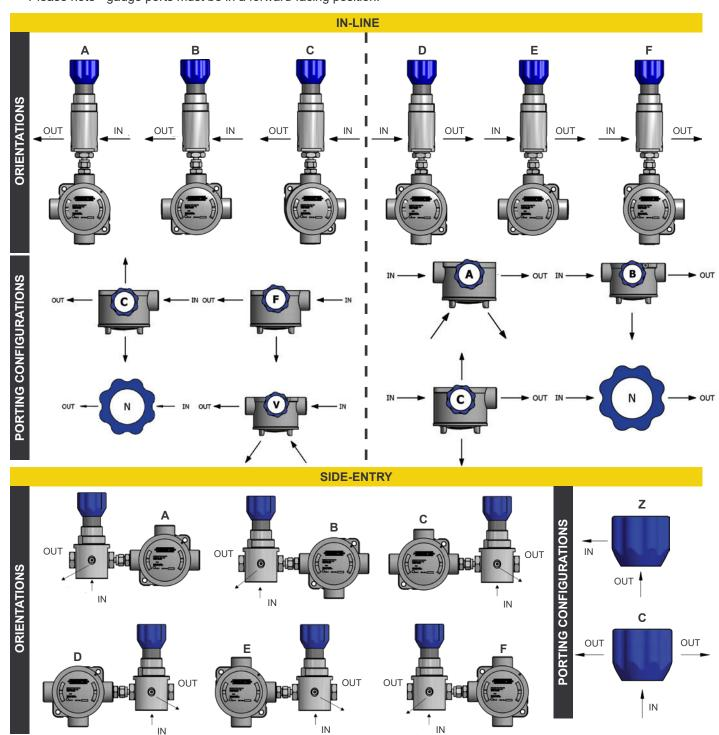
Max Inlet: 414 bar (6,000 psi)

Max Outlet: 150 bar (2,175 psi)

Cv 0.06

ASSEMBLY ORIENTATIONS

To select a valid assembly, choose your required orientation and then combine with a compatible porting configuration. Please note - gauge ports must be in a forward-facing position.



NOTE: Product availability and specifications contained herein are subject to change without notice. Consult local distributor or factory for potential revisions and/or service related issues. Pressure Tech Ltd support with product selection recommendations only - it is the users responsibility to ensure the product is suitable for their specific application requirements





PRESSURE TECH LTD

Unit 24, Graphite Way, Hadfield, Glossop, Derbyshire, UK, SK13 1QH

+44 (0)1457 899 307

info@pressure-tech.com

SINGLEHEATEDPRESSUREREGULATOR















Max Inlet: 414 bar (6,000 psi)

Max Outlet: 150 bar (2,175 psi)

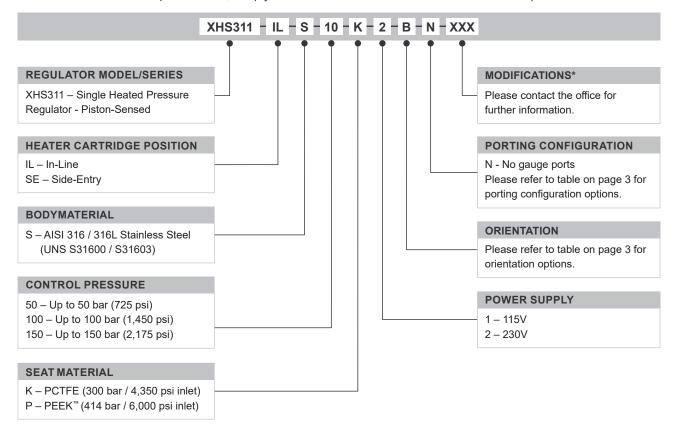
Cv 0.06

FLOW CURVE

Please contact the office for further information.

ORDERING INFORMATION

To build a Pressure Tech part number, simply combine the characters identified below in sequence:



	PART NUMBER	DESCRIPTION
Service Kit	SRK-XHS311	Various options available
Panel Mounting Ring	PT-C-024	-

TRADEMARKS: PEEK™ is a trademark of Victrex PLC

Inconel® is a registered trademark of Inco Alloys International

- * Where applicable
- ** Other materials may be available please contact the office

NOTE: Product availability and specifications contained herein are subject to change without notice. Consult local distributor or factory for potential revisions and/or service related issues. Pressure Tech Ltd support with product selection recommendations only - it is the users responsibility to ensure the product is suitable for their specific application requirements





PRESSURE TECH LTD

Unit 24, Graphite Way, Hadfield, Glossop, Derbyshire, UK, SK13 1QH

T +44 (0)1457 899 307

E info@pressure-tech.com

